

Filter Housings VF-61, VF-61E, VF-62

Clean Dry Fuels and Oils with High Performance Aquacon® Filter Cartridges

FEATURES

- Free and emulsified water to less than 5 ppm
- 1/2 micrometer particulate removal
- Provides protection against "slugs" of water
- Pressure increase signals cartridge change
- Use with existing filter housings

DESCRIPTION

The VF-61, and VF-62 are versatile filter housings designed for use with several different high performance *Aquacon* filter cartridges, as well as a variety of paper filters and coalescer/separator cartridges. Refer to the cartridge selection table on page 3.

Aquacon cartridges filter out water by chemically locking it into layers of super-absorbent media. Water removal efficiency is not affected by common surfactants or additives. Water capacity is as much as 1½ quarts, depending on the flow rate. These cartridges also effectively filter out dirt, rust and other particulates. (See caution, page 4)

As a cartridge reaches its water-holding limit, the media expands very rapidly and restricts the flow. For oils and other high viscosity liquids, the pressure drop will rapidly increase, signaling the need to change cartridges.

The VF-61, with ACO series cartridges installed, has become the standard for low flow rate full flow aviation fuel monitor applications.

Use the VF-61E with band clamp closure for areas with limited space.

APPLICATIONS

Jet Fuel Avgas Motor Gasoline Diesel Fuel Biodiesel Fuel Insulating Oil Hydraulic Oil Lubricating Oil Selected Solvents



VF-61



VF-61E with Band Clamp Closure

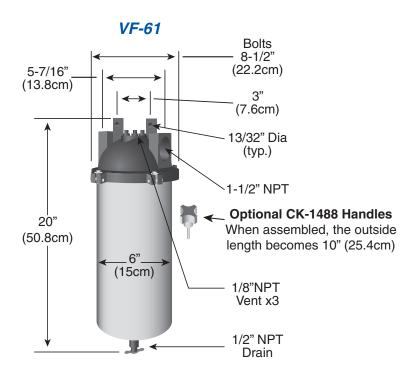


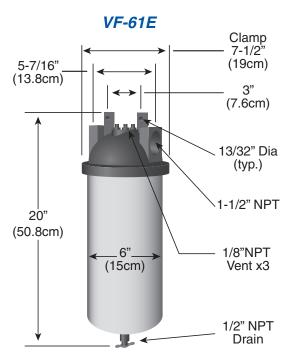
VF-62
Pictured with Optional
Hand Knobs

© 2011 Velcon Filters, LLC. 2105-R1 10/11

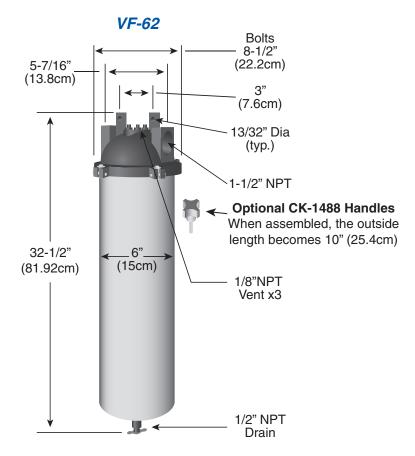
DIMENSIONAL DRAWINGS

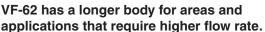
Please note: Drawings are not to scale. Dimensions are shown for estimating purposes only. Allow 6 inches (15.2 cm) below the vessel to safely remove the vessel to gain access to the cartridge.





VF-61E has a band clamp closure. Use in areas with limited space.







FILTER CARTRIDGE SELECTION TABLE

Housing P/N	Product being filtered	Application	Cartridge P/N	Data Sheet	Туре	Micron	Flow Rate (GPM)
VF-61, VF-61E	Jet Fuel & Avgas ⁽¹⁾	Dirt & Free water	ACO-512P3L	1681	Aquacon® (Absorbent)	0.3	5-50
			ACO-51201L	1001		0.5	5-50
			OS-51288	1858	Coalescer/ Separator	0.5	Jet: 5-35 Avgas: 5-45
	Mo-gas		AC-51205	1582	Aquacon® (Absorbent)	5	5-50
	Diesel ⁽¹⁾		AD-51225	1655		25	15-50
			OS-51286	2118	Coalescer/ Separator	5	5-18
	Biodiesel		AD-51225	1655	Aquacon® (Absorbent)	25	15-50
	Oils		AC-51205	1582	Aquacon® (Absorbent)	5	Varies with oil viscosity ⁽²⁾
	Olis		AD-51225	1655		25	
	Solvents		ASL-51201	1692		1	5-50
	ALL	Dirt	FO-512PL1/2	1549	Paper Filter	0.5	Fuels: 5-50 Oils: Varies with oil viscosity ⁽³⁾
			FO-512PL05			5	
			FO-512PL25			25	
			FOS-512PL25	1734	Synthetic Filter	25	,
VF-62	Jet Fuel & Avgas ⁽¹⁾	Dirt & Free water	ACO-52401L	1681	Aquacon® (Absorbent)	0.5	10-100
	Motor Gasoline		AC-52405	1582		5	10-100
	Diesel ⁽¹⁾		AD-52425	1655		25	30-100
	Biodiesel						
	Oils		AC-52405	1582		5	Varies with viscosity
			AD-52425	1655		25	See Form #1709
	Solvents		ASL-52401	1692		1	10-100
	ALL	Dirt	FO-524PL1/2	1549	Paper Filter	0.5	2-100
			FO-524PL05			5	
			FO-524PL25			25	

NOTES:

- (1) For aviation and diesel fuel applications, always install a differential pressure gauge or other means of determining differential pressure.
- (2) See Data Sheet #1709 for absorbent cartridge (AC, AD) flow rates.
- (3) See Data Sheet # 1532 for paper filter (FO) flow rates, see Data Sheet # 1747 for synthetic filter (FOS) flow rates.

Please consult installation instructions and operating procedures that accompany products for more detailed information.

SPECIFICATIONS

Filter Housing VF-61, VF-61E, VF-62

- Maximum Operating Pressure: 150 psi
- Inlet/Outlet Connection: 11/2" NPT
- Closure Seal: Buna-N O-Ring (P/N G-0986)
- 1/8" brass petcock vent valve and 1/2" drain valve
- Material:
 - » VF-61, VF-62: Die cast aluminum head and closure clamp assembly; carbon steel shell with epoxy coated exterior and interior.
 - » VF-61E: Die cast aluminum head; stainless steel band clamp; carbon steel shell with epoxy coated exterior and interior.
- Weight:
 - » VF-61: 10 lbs., Shipping Weight: 12lbs.
 - » VF-61E: 8 lbs., Shipping Weight: 10 lbs.
 - » VF-62: 16 lbs., Shipping Weight: 18 lbs.

Cartridges

- Maximum Operating Temperature: 200°F
- Collapse Strength: 75 psi (5 bar)
- pH Range: 5 9
- Nominal Filtration Efficiency: 98%

ORDERING INFORMATION

- Specify Model VF-61, VF-61E, or VF-62 Filter Housing
- Unit is supplied with G-0986 Buna-N O-Ring and ¹/₈" valve and ¹/₂" drain plug installed. ¹/₂" petcock drain valve is shipped loose.
- Cartridges are not supplied and must be ordered separately.
- Viton O-Rings (P/N G-0986A) are available but must be ordered separately. They are recommended for gasoline and solvent applications.

RECOMMENDED SPARES

- 1 each G-0986 Buna-N O-Ring
- If Viton O-Rings are desired, 2 each G-0986A
- 6 each Cartridges

OPTIONS

- Part Number 554Y020 is a Carbon Steel ½" NPT Ball Valve, with Mounting Nipple
- Part Number CK-1488 quick release hand bolts (set of 4) to replace closure bolts (as shown on page 2) VF-61 and VF-62 only.
- Part Number 10678 Differential Pressure Gauge Assembly (See Form #1959)

DIFFERENTIAL PRESSURE GAUGE



Color Indicates
Pressure Drop

Green: Clean 0 - 15 psi Red: Change 16 - 25 psi

P/N 10678

OVER PRESSURE PROTECTION

When exposed to a high concentration of water, the differential pressure across an absorbent cartridge (AC, ACO, AD, or ASL Series cartridges) will immediately increase. Pressure bypasses or other means to limit the inlet pressure to 75 psi (5 bar) should be installed to prevent cartridge from collapsing.

- CAUTION -

To protect the fuel system, including the filter housing & other components, be sure to install pressure relief valve(s).

- CAUTION -

Do not use *Aquacon*® absorbent cartridges (AC, ACO, AD or ASL Series) with pre-mixed jet fuel containing anti-icing additives, or with gasoline/alcohol blends.



Velcon products are sold and serviced by a world-wide representative network. To order, contact Headquarters or your LOCAL REPRESENTATIVE:

COMPANY HEADQUARTERS:
Velcon Fitters, LLC
10 Garden of the Gods Road
Colorado Springs, CO 80907-3410
Phone: 1.800.531.0180 / 1.719.531.5855
Fax: 719.531.5690
e-mail: vfsales@velcon.com

www.velcon.com

MANUFACTURING PLANTS LOCATED AT: Colorado Springs, Colorado Sylacauga, Alabama Henryetta, Oklahoma

OFFICES AND AFFILIATES IN: Canada, Germany, Singapore, & Spain





Liquid Filtration and Separation Specialists